Percentage Distribution of All Survey Items

Based on a sample of 1,697 students

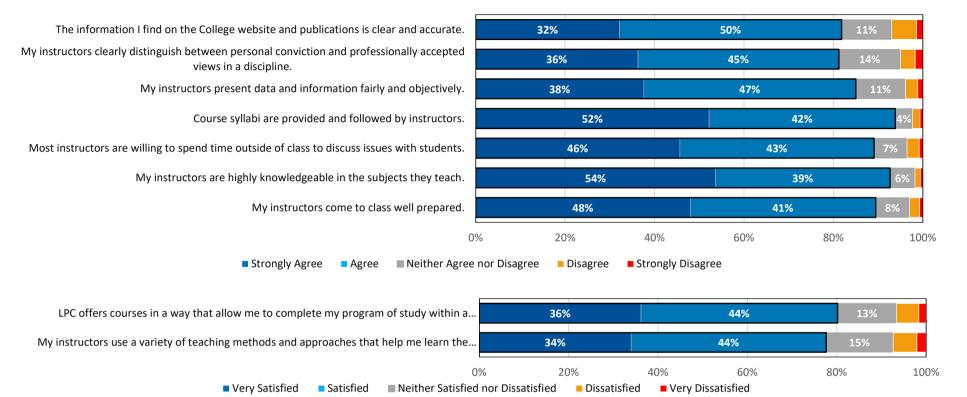
General Impression of Las Positas College	SUMM	IARY	P	ercentage of	those respond	ing who we	re:	Response	e Details
	"Very Sati	isfied" or			Neither				
OVERALL SATISFACTION	"Satis		Very		Satisfied nor	Dissatisfie	Very		Pct. of
	Percent	MOE	Satisfied	Satisfied	Dissatisfied	d	Dissatisfied	Ν	1,697
Your overall experience at Las Positas College	87%	±2%	35%	52%	11%	2%	<1%	1,694	100%
Overall experience with instructors	85%	±2%	34%	52%	11%	3%	1%	1,689	100%
Overall experience with other students	73%	±3%	29%	43%	24%	3%	1%	1,645	97%
Overall experience with Admissions and Records staff	66%	±3%	27%	39%	26%	6%	3%	1,572	93%
Overall experience with Financial Aid staff	64%	±3%	30%	34%	31%	3%	2%	1,262	74%
Overall experience with librarians	74%	±3%	38%	37%	25%	1%	<1%	1,278	75%
Overall experience with counselors	69%	±3%	33%	37%	21%	6%	3%	1,471	87%
Overall experience with college administrators (e.g., directors, deans, vice-	-								
presidents, etc.)	61%	±4%	28%	34%	35%	3%	1%	1,232	73%
Overall experience with other college staff	75%	±3%	31%	44%	23%	1%	1%	1,438	85%
Overall quality of instruction	83%	±2%	33%	50%	11%	5%	2%	1,692	100%
College commitment to student success	79%	±3%	36%	43%	16%	4%	2%	1,681	99%
Preparation for transfer to four-year college or university	66%	±3%	29%	37%	24%	8%	2%	1,492	88%
Preparation for obtaining employment in my field of study	58%	±3%	24%	34%	33%	7%	2%	1,463	86%
Progress you are making toward achieving your educational goal	79%	±3%	36%	42%	15%	4%	2%	1,666	98%
Learning Programs	"Strongly or "Ag	0	Strongly Agree	Agree	Neither Agree nor Disagree	Disagree	Strongly Disagree	l N	Pct. of 1,697
The information I find on the College website and publications is clear and									
accurate.	82%	±2%	32%	50%	11%	6%	1%	1,600	94%
My instructors clearly distinguish between personal conviction and									
professionally accepted views in a discipline.	81%	±3%	36%	45%	14%	3%	2%	1,576	93%
My instructors present data and information fairly and objectively.	85%	±2%	38%	47%	11%	3%	1%	1,601	94%
Course syllabi are provided and followed by instructors.	94%	±2%	52%	42%	4%	2%	1%	1,611	95%
Most instructors are willing to spend time outside of class to discuss issues									
with students.	89%	±2%	46%	43%	7%	3%	1%	1,579	93%
My instructors are highly knowledgeable in the subjects they teach.	93%	±2%	54%	39%	6%	1%	1%	1,612	95%
My instructors come to class well prepared.	89%	±2%	48%	41%	8%	2%	1%	1,592	94%

Office of Research, Planning, and Institutional Effectiveness Las Positas College

	"Very Sati	sfied" or	Very		Neither	Dissatisfie	Very	P	Pct. of
	"Satis	fied"	Satisfied	Satisfied	Satisfied nor	d	Dissatisfied	Ν	1,697
LPC offers courses in a way that allow me to complete my program of	80%	±3%	36%	44%	13%	5%	2%	1,578	93%
My instructors use a variety of teaching methods and approaches that help me learn the course material.	78%	±3%	34%	44%	15%	5%	2%	1,595	93%

Overall Satisf	action 20%	40% 60%	80% 10
Your overall experience at Las Positas College	35%	52%	11%
Overall experience with instructors	34%	52%	11%
Overall experience with other students	29%	43%	24%
Overall experience with Admissions and Records staff	27%	39%	26%
Overall experience with Financial Aid staff	30%	34%	31%
Overall experience with librarians	38%	37%	25%
Overall experience with counselors	33%	37%	21%
Overall experience with college administrators (e.g., directors, deans, vice-presidents, etc.)	28%	34%	35%
Overall experience with other college staff	31%	44%	23%
Overall quality of instruction	33%	50%	11%
College commitment to student success	36%	43%	16%
Preparation for transfer to four-year college or university	29%	37%	24%
Preparation for obtaining employment in my field of study	24%	34%	33%
Progress you are making toward achieving your educational goal	36%	42%	15%

Office of Research, Planning, and Institutional Effectiveness Las Positas College

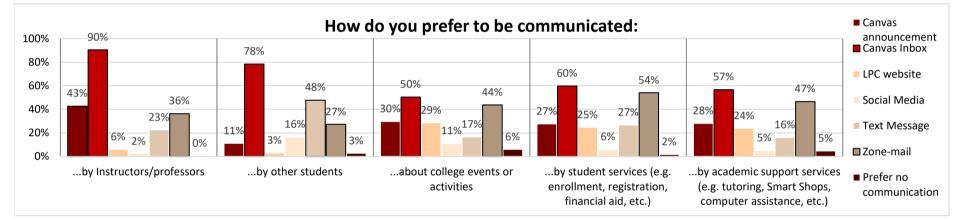


Learning Programs

	\$	SUMMAR	Y		Percentage of	those respo	nding who:		Respons	e Details
Student Services and Learning Support	TIMA	"Satisfi	ed" or	Never	Heard of, but	USI	ED Service a	and:		
Usage and Satisfaction with Services	Used Service	"Very Sa	tisfied"	<u>Heard</u> of	<u>Never</u> <u>Used</u>	Not		Very		Pct. of
Usage and Satisfaction with Services	Service	Percent	MOE	Service	Service	Satisfied	Satisfied	Satisfied	Ν	1,697
Admission and Records	74%	92%	±2%	5%	21%	8%	58%	34%	1,518	89%
Bookstore (Bldg. 1300 or Online)	76%	95%	±2%	4%	20%	5%	52%	43%	1,513	89%
CalWORKs	13%	93%	±5%	33%	54%	7%	42%	52%	1,490	88%
Campus Safety & Security	20%	93%	±4%	12%	68%	7%	43%	51%	1,512	89%
Child Development Center (Bldg. 2300)	10%	97%	±4%	24%	66%	3%	35%	62%	1,519	90%
Computer Center	34%	97%	±2%	14%	52%	3%	45%	53%	1,515	89%
Counseling Services	66%	86%	±3%	4%	30%	14%	47%	39%	1,507	89%
Disabled Students Programs & Services (DSPS)	12%	87%	±7%	17%	72%	13%	31%	56%	1,519	90%
Extended Opportunity Programs & Service (EOPS)	12%	91%	±5%	36%	52%	9%	29%	62%	1,521	90%
Financial Aid Office	48%	90%	±3%	4%	48%	10%	44%	46%	1,517	89%
Health and Wellness Center (Bldg. 1700)	17%	95%	±3%	18%	64%	5%	32%	63%	1,515	89%
Honors Transfer Program	8%	93%	±6%	35%	58%	7%	43%	50%	1,516	89%
Intercollegiate Athletics	6%	94%	±6%	34%	60%	6%	28%	66%	1,509	89%
Library (Online or Learning Resource Center, Bldg 2000)	63%	97%	±1%	7%	31%	3%	41%	56%	1,520	90%
Student Online Orientation	68%	95%	±2%	9%	23%	5%	56%	39%	1,509	89%
Student Life (clubs/activities/student gov't)	23%	91%	±4%	14%	63%	9%	43%	48%	1,514	89%
Textbook Loaner Program	16%	92%	±4%	39%	45%	8%	36%	56%	1,511	89%
Career, Transfer & Employment Center	17%	91%	±5%	23%	60%	9%	49%	42%	1,518	89%
Tutorial Services / Center	29%	93%	±3%	16%	55%	7%	35%	58%	1,518	89%
Reading and Writing (RAW) Center	31%	95%	±3%	14%	55%	5%	36%	59%	1,514	89%
Veterans First Program	8%	94%	±6%	30%	62%	6%	25%	69%	1,522	90%

Very Satisfied Satisfied Not Satisfied	Satisfacti	on with Services	Percent Who Used the Service
Admission and Records	34%	58%	74%
Bookstore (Bldg. 1300 or Online)	43%	52%	76%
CalWORKs	52%	42%	13%
Campus Safety & Security	51%	43%	20%
Child Development Center (Bldg. 2300)	62%	35%	10%
Computer Center	53%	45%	34%
Counseling Services	39%	47%	66%
Disabled Students Programs & Services (DSPS)	56%	31%	12%
Extended Opportunity Programs & Service (EOPS)	62%	29%	12%
Financial Aid Office	46%	44%	48%
Health and Wellness Center (Bldg. 1700)	63%	32%	17%
Honors Transfer Program	50%	43%	8%
Intercollegiate Athletics	66%	28%	6%
Library (Online or Learning Resource Center, Bldg 2000)	56%	41%	63%
Student Online Orientation	39%	56%	68%
Student Life (clubs/activities/student gov't)	48%	43%	23%
Textbook Loaner Program	56%	36%	16%
Career, Transfer & Employment Center	42%	49%	17%
Tutorial Services / Center	58%	35%	29%
Reading and Writing (RAW) Center	59%	36%	31%
Veterans First Program	69%	25%	8%
0%	20% 40%	60% 80% 1	00% 0% 25% 50% 75% 100

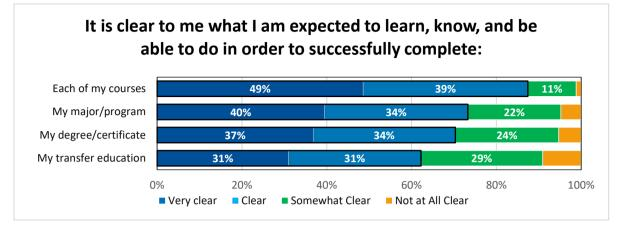
How do you prefer to be communicated:	Canvas announcement	Canvas Inbox	LPC website	Social Media	Text Message	Zonemail	Prefer no communication	Total
by Instructors/professors	43%	90%	6%	2%	23%	36%	<1%	1,517
by other students	11%	78%	3%	16%	48%	27%	3%	1,514
about college events or activities	30%	50%	29%	11%	17%	44%	6%	1,473
by student services (e.g. enrollment, registration, financial aid, etc.)	27%	60%	25%	6%	27%	54%	2%	1,513
by academic support services (e.g. tutoring, Smart Shops, computer assistance, etc.)	28%	57%	24%	5%	16%	47%	5%	1,509



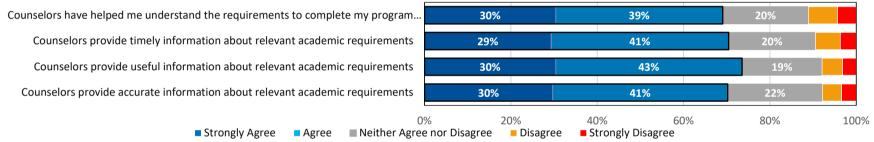
Comments: How do you prefer to be communicated... other (please specify):

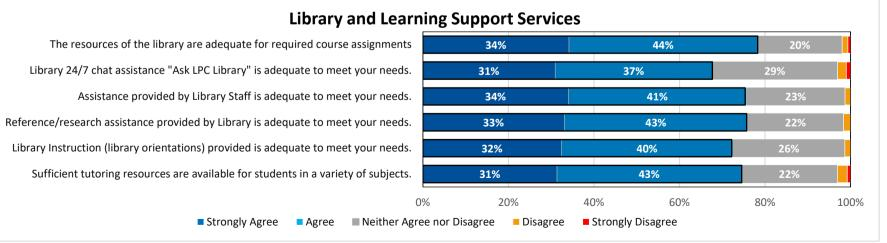
Personal email // Personal email account // Personal mail // Direct email to my own email address is prefered way of communication for me. // EMAIL // Email through regular email (not zonemail) is okay too // home email // my personal email. // Student services can communicate directly to my regular email! // through my personal email because zonemail keeps logging me out and canvas doesnt tell me when i have new mail	17
Phone call and Zoom // Phone calls // For services I like phone calls // FaceTime	4
Related to zonemail:	3
I Don't know how to use zonemail	
NO ZONEMAIL	
Zonemail connected to my other Gmail emails is perfect.	
Other comments:	5
urgent announcements for a class should be delivered by canvas mail and an announcement on the class page	
A test message would be ideal for most college events, activities and even smart shops. Most students who have a fun, will receive the text, and be aware of what is going on.	
I don't receive any support services. I attempted but no one ever returned my calls	
I prefer not to use social media.	
I think it would be cool if LPC implemented professional communication tools such as Slack.	
Office of Research, Planning, and Institutional Effectiveness	

Student Services and Learning Support Programs	SUMN	IARY	Perc	entage of	those respond	ing who w	ere:	Respons	se Details
It is clear to me what I am expected to learn, know, and be able to do in order to successfully complete:	'Very C 'Cle Percent		Very clear	Clear	Somewhat Clear	Not at all Clear		N	Pct. of 1,697
Each of my courses	87%	±2%	49%	39%	11%	1%		1,512	89%
My major/program	73%	±3%	40%	34%	22%	5%		1,415	83%
My degree/certificate	70%	±3%	37%	34%	24%	5%		1,399	82%
My transfer education	62%	±3%	31%	31%	29%	9%		1,355	80%
Counseling Services	'Strongly or 'A	0	Strongly Agree	Agree	Neither Agree nor Disagree	Disagree	Strongly Disagree	N	Pct. of 1,697
Counselors have helped me understand the requirements to complete my program of study.	69%	±3%	30%	39%	20%	7%	4%	1,335	79%
Counselors provide timely information about relevant academic requirements	70%	±3%	29%	41%	20%	6%	4%	1,323	78%
Counselors provide <u>useful</u> information about relevant academic requirements	74%	±3%	30%	43%	19%	5%	3%	1,323	78%
Counselors provide <u>accurate</u> information about relevant academic requirements	70%	±3%	30%	41%	22%	4%	3%	1,320	78%
Library and Learning Support Services	'Strongly or 'A	0	Strongly Agree	Agree	Neither Agree nor Disagree	Disagree	Strongly	N	Pct. of 1,697
The resources of the library are adequate for required course assignments	78%	±3%	34%	44%	20%	1%	1%	1,271	75%
Library 24/7 chat assistance "Ask LPC Library" is adequate to meet your needs.	68%	±4%	31%	37%	29%	2%	1%	1,089	64%
Assistance provided by Library Staff is adequate to meet your needs.	75%	±3%	34%	41%	23%	1%	<1%	1,157	68%
Reference/research assistance provided by Library is adequate to meet your needs.	76%	±3%	33%	43%	22%	2%	<1%	1,168	69%
Library Instruction (library orientations) provided is adequate to meet your needs.	72%	±3%	32%	40%	26%	1%	<1%	1,130	67%
Sufficient tutoring resources are available for students in a variety of subjects.	75%	±3%	31%	43%	22%	2%	1%	1,174	69%
Student Government	'Strongly or 'A	0	Strongly Agree	Agree	Neither Agree nor Disagree	Disagree	Strongly Disagree	N	Pct. of 1,697
It is important for students to be represented on college committees.	85%	±2%	45%	40%	12%	1%	2%	1,391	82%
The Student Government (LPCSG) is providing effective leadership and representation for all LPC students.	52%	±4%	19%	33%	43%	3%	3%	1,184	70%
Student Government (LPCSG) adequately represents student interests	51%	±4%	19%	32%	44%	3%	3%	1,179	69%



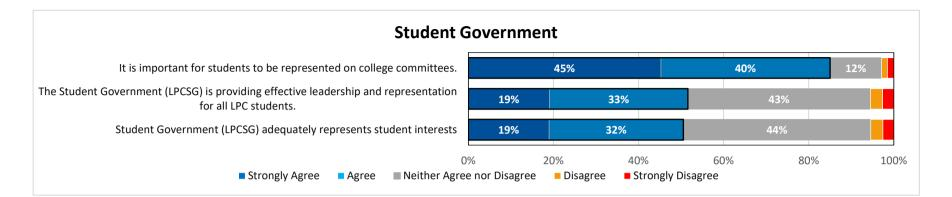
Counseling Services





Office of Research, Planning, and Institutional Effectiveness

Las Positas College



Student Learning Outcomes	SUMM	IARY	Percentag	ge of those re	esponding	who were:	Respons	e Details
As a result of being at Las Positas College, how much	"Som							Pct. of
progress have you made in the following areas?	"A L Percent	Aot" MOE	None	A Little	Some	A Lot	Ν	1,697
Communication	1 ercent	MOL	None	A Little	Some	A LOI	14	1,097
Reading skills	77%	±3%	9%	14%	34%	43%	1,386	82%
Writing skills	82%	±3%	6%	12%	30%	52%	1,398	82%
Oral communication and speaking skills	74%	±3%	12%	13%	31%	43%	1,385	82%
Listening effectively	80%	±3%	8%	12%	35%	45%	1,399	82%
Ability to read, interpret, and generate charts/graphs	77%	±3%	9%	14%	35%	43%	1,381	81%
Critical Thinking								
Critical thinking	85%	±2%	4%	11%	34%	51%	1,414	83%
Gathering information from multiple sources	86%	±2%	4%	10%	30%	56%	1,422	84%
Ability to learn on my own, pursue ideas and find info.	85%	±2%	4%	11%	27%	58%	1,421	84%
Using logic to draw conclusions from information	84%	±3%	4%	12%	34%	50%	1,419	84%
Mathematical skills and abilities	71%	±3%	13%	16%	32%	39%	1,381	81%
Applying knowledge to new situations to solve problems	83%	±3%	4%	13%	36%	47%	1,405	83%
Creativity/Aesthetics								
Appreciation for the arts and the role art plays in society	62%	±3%	21%	17%	30%	32%	1,325	78%
Respect and Responsibility								
Performing to the best of my abilities	86%	±2%	4%	9%	32%	55%	1,425	84%
Clarity of my own values and ethical standards	86%	±2%	5%	9%	30%	56%	1,405	83%
Exhibiting personal, professional, academic honesty	89%	±2%	4%	7%	25%	64%	1,404	83%
Developing clear career goals	80%	±3%	7%	13%	31%	49%	1,412	83%
Learning to work cooperatively with others	80%	±3%	7%	13%	32%	49%	1,418	84%
Ability to meet deadlines and complete tasks	86%	±2%	5%	10%	28%	58%	1,435	85%
Appreciation of my role in a democratic society	73%	±3%	13%	14%	29%	45%	1,336	79%
Awareness of my civic or community responsibilities	73%	±3%	13%	14%	30%	44%	1,364	80%
Understanding diverse philosophies, cultures, ways of life	82%	±3%	6%	12%	28%	53%	1,388	82%
Technology								
Overall technological literacy	78%	±3%	9%	13%	33%	44%	1,344	79%
Ability to use computers effectively	80%	±3%	9%	12%	30%	50%	1,378	81%

0%	20%	40%	60%	8	30%	1
[*COMMUNICATION*]						
Reading skills	43%		34%			
Writing skills	52%		3	0%		
Oral communication and speaking skills	43%		31%			
Listening effectively	45%		35%			
Ability to read, interpret, and generate charts/graphs	43%		35%			
[*CRITICAL THINKING*]						
Critical thinking	51%		3	34%		
Gathering information from multiple sources	565	%		30%		
Ability to learn on my own, pursue ideas and find info.	58	%		27%		
Using logic to draw conclusions from information	50%		3	4%		
Mathematical skills and abilities	39%		32%			
Applying knowledge to new situations to solve problems	47%		365	%		
[*CREATIVITY / AESTHETICS*]						
Appreciation for the arts and the role art plays in society	32%	30%	6			
[*RESPECT and RESPONSIBILITY*]						
Performing to the best of my abilities	55%	6		32%		
Clarity of my own values and ethical standards	569	%		30%		
Exhibiting personal, professional, academic honesty		64%		25%	6	
Developing clear career goals	49%		319	%		
Learning to work cooperatively with others	49%		32%	%		
Ability to meet deadlines and complete tasks	58	%		28%		
Appreciation of my role in a democratic society	45%		29%			
Awareness of my civic or community responsibilities	44%		30%			
Understanding diverse philosophies, cultures, ways of life	53%	5	2	28%		
[*TECHNOLOGY*]						
Overall technological literacy	44%		33%			
Ability to use computers effectively	50%		305	%		

Office of Research, Planning, and Institutional Effectiveness Las Positas College