Presentation to Academic Senate December 8, 2021

New Certificate Proposal: Certificate of Achievement in 21st Century Policing

Anticipated resources/costs: No anticipated additional resources, costs, classified, or admin support required.

Need or demand: See LMI data (attached)

Mission appropriateness: Offers educational opportunities and support for completion of students' degree and career-technical goals.

Curriculum required – course sequence:

Course Seq Required Core (16		Units
AJ 45	Policing America	2
AJ 48	Police Supervisory Leadership	2
AJ 68	Police Ethics and Leadership	3
AJ 70	Community Relations	3
SOC 3	Introduction to Race and Ethnicity	3
SOC 6	Social Problems	3
Total Units		16.0

FTEF required: 0.4

Implementation schedule: Start Fall 2022

FALL	SPRING	SUMMER
AJ 68	AJ 70	AJ 45
SOC 6	SOC 3	AJ 48

Program Student Learning Outcomes (PSLOs): **Upon completion of the Certificate of Achievement, the student will be able to:**

- 1. Demonstrate both an understanding and the practical application of the leadership and ethical standards implicit in democratic policing.
- 2. Demonstrate the ability to read, understand, and critically analyze primary documents, scholarly journal articles, and academic texts regarding the geneses and evolution of American policing.
- 3. Describe the major concepts, theoretical perspectives, empirical findings, and evolving strategies of American policing.
- 4. Assume a supervisory leadership position in a state or local law enforcement agency.

Program map (as part of the Guided Pathway process): Attached

2 Protective Service Occupations in 5 California Counties

Contents

What is Emsi Data?	L
Report Parameters	
Executive Summary	3
Jobs 2	
Compensation \ldots	
Job Posting Activity	
Demographics	
Occupational Programs	3

What is Emsi Data?

Emsi data is a hybrid dataset derived from official government sources such as the US Census Bureau, Bureau of Economic Analysis, and Bureau of Labor Statistics. Leveraging the unique strengths of each source, our data modeling team creates an authoritative dataset that captures more than 99% of all workers in the United States. This core offering is then enriched with data from online social profiles, resumés, and job postings to give you a complete view of the workforce.

Emsi data is frequently cited in major publications such as The Atlantic, Forbes, Harvard Business Review, The New York Times, The Wall Street Journal, and USA Today.

"Atlantic **Forbes**

Harvard **Business** Ehe New Hork Eimes





Report Parameters

2 Occupations

33-3050	Police Officers	33-3020	Detectives and Criminal Investigators

5 Counties

6001	Alameda County, CA	6077	San Joaquin County, CA
6013	Contra Costa County, CA	6085	Santa Clara County, CA
6075	San Francisco County, CA		

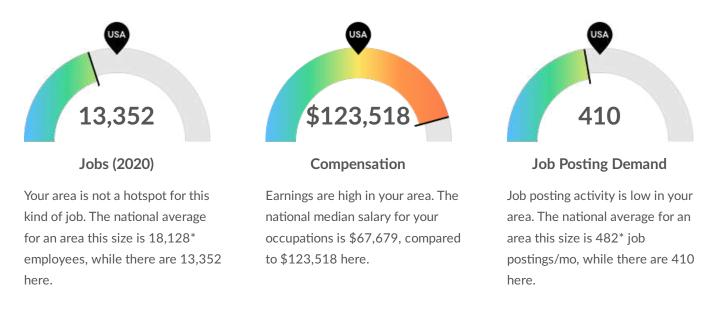
Class of Worker

QCEW Employees, Non-QCEW Employees, and Self-Employed

The information in this report pertains to the chosen occupations and geographical areas.

Executive Summary

Light Job Posting Demand Over a Thin Supply of Regional Jobs

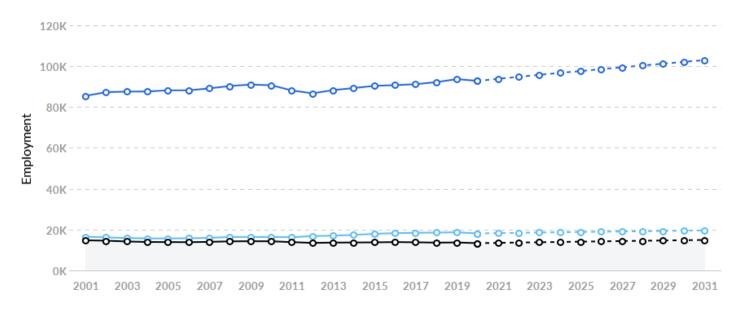


*National average values are derived by taking the national value for your occupations and scaling it down to account for the difference in overall workforce size between the nation and your area. In other words, the values represent the national average adjusted for region size.

Jobs

Regional Employment Is Lower Than the National Average

An average area of this size typically has 18,128^{*} jobs, while there are 13,352 here. This lower than average supply of jobs may make it more difficult for workers in this field to find employment in your area.



Region	2020 Jobs	2025 Jobs	Change	% Change
• 5 California Counties	13,352	14,097	745	5.6%
 National Average 	18,128	18,825	697	3.8%
 California 	92,786	97,628	4,841	5.2%

*National average values are derived by taking the national value for your occupations and scaling it down to account for the difference in overall workforce size between the nation and your area. In other words, the values represent the national average adjusted for region size.



Regional Breakdown

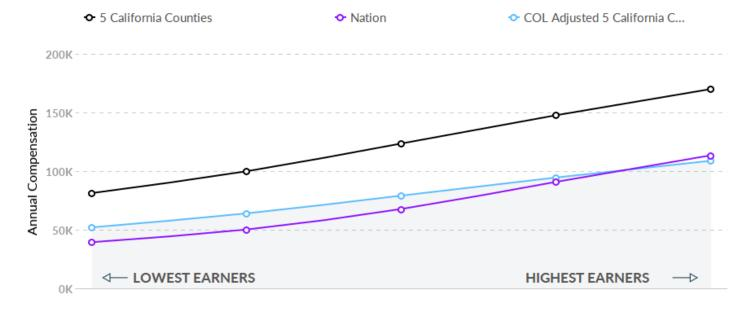
	County	2020 Jobs
	Santa Clara County, CA	4,133
	Alameda County, CA	3,426
	San Francisco County, CA	3,179
	Contra Costa County, CA	1,316
	San Joaquin County, CA	1,298

Most Jobs are Found in the Local Government, Excluding Education and Hospitals Industry Sector

Industry	% of Occupation in Industry (2020)
 Local Government, Excluding Education and Hospitals 	82.6%
• State Government, Excluding Education and Hospitals	6.7%
Federal Government, Civilian	2.9%
 Education and Hospitals (State Government) 	2.2%
Federal Government, Military	2.0%
Oclleges, Universities, and Professional Schools	1.7%
• Other	1.9%

Compensation

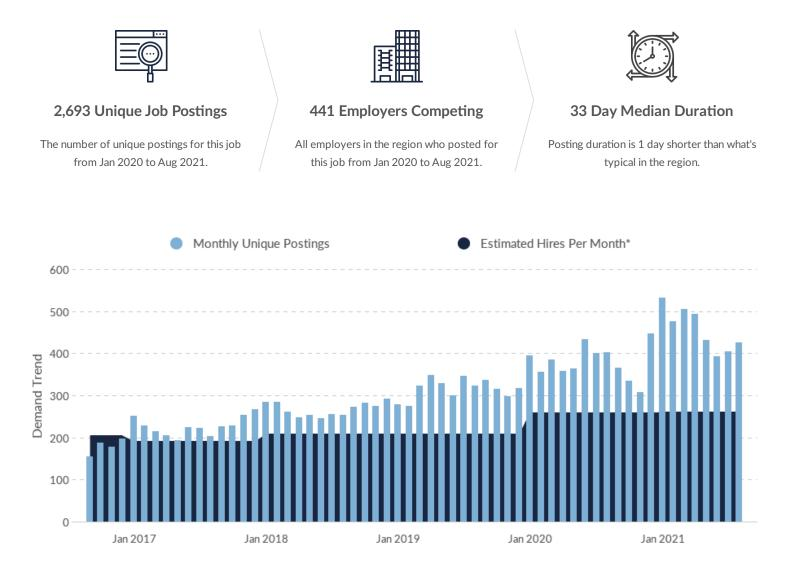
Regional Compensation Is 83% Higher Than National Compensation



For your occupations, the 2020 median wage in your area is \$123,518, while the national median wage is \$67,679.

Job Posting Activity

.I^I Emsi

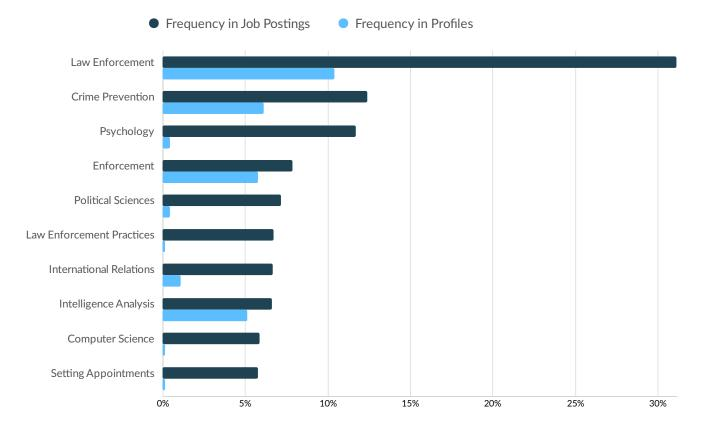


Occupation	Avg Monthly Postings (Jan 2020 - Aug 2021)	Avg Monthly Hires (Jan 2020 - Aug 2021)
Police Officers	258	240
Detectives and Criminal Investigators	153	20

*A hire is reported by the Quarterly Workforce Indicators when an individual's Social Security Number appears on a company's payroll and was not there the quarter before. Emsi hires are calculated using a combination of Emsi jobs data, information on separation rates from the Bureau of Labor Statistics (BLS), and industry-based hires data from the Census Bureau.

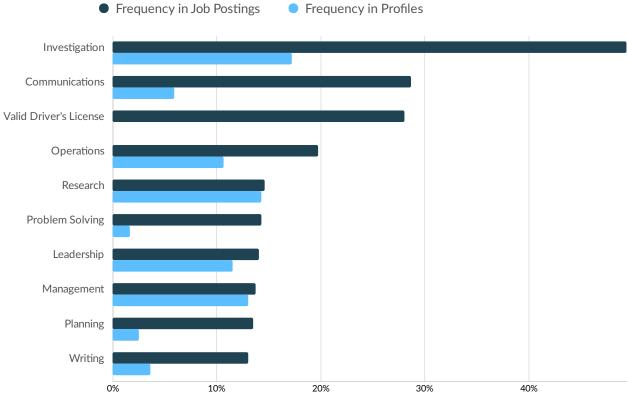
Top Companies	Unique Postings	Top Job Titles	Unique Postings
United States Department of th	129	Police Officers	394
International Association of Chie	109	Lateral Police Officers	196
Federal Bureau of Investigation	103	Police Academy Instructors	187
Bureau of Customs and Border P	88	Border Patrol Agents	112
Army National Guard	77	Military Police Officers	99
City of Stockton	65	Criminal Investigator Special Ag	88
City of Hayward	37	Deputy Sheriffs	80
Lawrence Livermore National La	37	Investigators	80
City of Concord	34	Intelligence Analysts	73
University of California	32	Criminal Investigators	60

Top Hard Skills



Skills	Postings	% of Total Postings	Profiles	% of Total Profiles
Law Enforcement	839	31%	553	10%
Crime Prevention	334	12%	326	6%
Psychology	316	12%	23	0%
Enforcement	212	8%	306	6%
Political Sciences	193	7%	24	0%
Law Enforcement Practices	181	7%	8	0%
International Relations	180	7%	58	1%
Intelligence Analysis	178	7%	272	5%
Computer Science	158	6%	9	0%
Setting Appointments	156	6%	8	0%

Top Common Skills

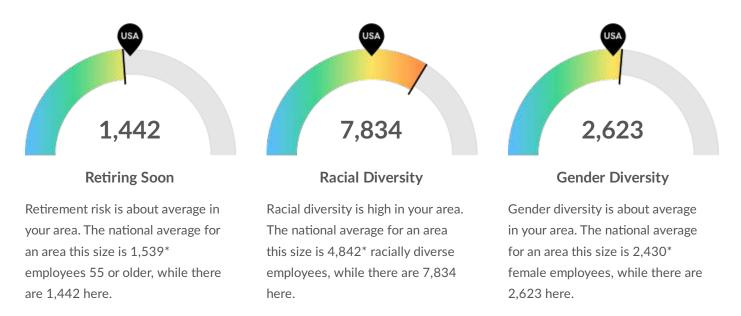


Skills	Postings	% of Total Postings	Profiles	% of Total Profiles
Investigation	1,331	49%	912	17%
Communications	773	29%	316	6%
Valid Driver's License	756	28%	2	0%
Operations	532	20%	567	11%
Research	394	15%	760	14%
Problem Solving	385	14%	86	2%
Leadership	380	14%	612	12%
Management	371	14%	693	13%
Planning	365	14%	133	3%
Writing	352	13%	193	4%

• Frequency in Profiles

Demographics

Retirement Risk Is About Average, While Overall Diversity Is High



*National average values are derived by taking the national value for your occupations and scaling it down to account for the difference in overall workforce size between the nation and your area. In other words, the values represent the national average adjusted for region size.

Occupation Age Breakdown

		% of Jobs	Jobs
	• 14-18	0.1%	10
	• 19-24	4.6%	619
	• 25-34	29.7%	3,971
	• 35-44	33.7%	4,494
	4 5-54	21.1%	2,816
	55-64	9.2%	1,231
	65+	1.6%	210

Occupation Race/Ethnicity Breakdown

	% of Jobs	Jobs
• White	41.3%	5,518
Hispanic or Latino	37.1%	4,949
Black or African American	9.6%	1,278
• Asian	8.0%	1,068
Two or More Races	3.3%	442
 American Indian or Alaska Native 	0.4%	55
Native Hawaiian or Other Pacific Islander	0.3%	42

Occupation Gender Breakdown

	% of Jobs	Jobs
 Males 	80.4%	10,729
Females	19.6%	2,623

Occupational Programs



8 Programs

Of the programs that can train for this job, 8 have produced completions in the last 5 years.



2,161 Completions (2020)

The completions from all regional institutions for all degree types.



1,051 Openings (2020)

The average number of openings for an occupation in the region is 534.

CIP Code	Top Programs	Completions (2020)
43.0103	Criminal Justice/Law Enforcement Administration	888
43.0104	Criminal Justice/Safety Studies	638
43.0107	Criminal Justice/Police Science	282
16.0905	Spanish Language and Literature	261
43.0406	Forensic Science and Technology	40
43.0109	Security and Loss Prevention Services	26
45.0401	Criminology	23
43.0301	Homeland Security	3

San Francisco State University277ImmediateSan Jose State University245ImmediateCalifornia State University-East Bay214ImmediateGavilan College193ImmediateDiablo Valley College185ImmediateLos Medanos College182ImmediateCity College of San Francisco154ImmediateSan Joaquin Delta College148ImmediateMerritt College75Immediate	Top Schools	Completions (2020)
California State University-East Bay214Gavilan College193Diablo Valley College185Los Medanos College182City College of San Francisco154San Joaquin Delta College148	San Francisco State University	277
Gavilan College193Diablo Valley College185Los Medanos College182City College of San Francisco154San Joaquin Delta College148	San Jose State University	245
Diablo Valley College185Los Medanos College182City College of San Francisco154San Joaquin Delta College148	California State University-East Bay	214
Los Medanos College182City College of San Francisco154San Joaquin Delta College148	Gavilan College	193
City College of San Francisco 154 San Joaquin Delta College 148	Diablo Valley College	185
San Joaquin Delta College 148	Los Medanos College	182
	City College of San Francisco	154
Merritt College 75	San Joaquin Delta College	148
	Merritt College	75
De Anza College 70	De Anza College	70

Appendix A - Data Sources and Calculations

Location Quotient

Location quotient (LQ) is a way of quantifying how concentrated a particular industry, cluster, occupation, or demographic group is in a region as compared to the nation. It can reveal what makes a particular region unique in comparison to the national average.

Occupation Data

Emsi occupation employment data are based on final Emsi industry data and final Emsi staffing patterns. Wage estimates are based on Occupational Employment Statistics (QCEW and Non-QCEW Employees classes of worker) and the American Community Survey (Self-Employed and Extended Proprietors). Occupational wage estimates are also affected by county-level Emsi earnings by industry.

Staffing Patterns Data

The staffing pattern data in this report are compiled from several sources using a specialized process. For QCEW and Non-QCEW Employees classes of worker, sources include Occupational Employment Statistics, the National Industry-Occupation Employment Matrix, and the American Community Survey. For the Self-Employed and Extended Proprietors classes of worker, the primary source is the American Community Survey, with a small amount of information from Occupational Employment Statistics.

Cost of Living Data

Emsi's cost of living data is based on the Cost of Living Index published by the Council for Community and Economic Research (C2ER).

Emsi Job Postings

Job postings are collected from various sources and processed/enriched to provide information such as standardized company name, occupation, skills, and geography.

Institution Data

The institution data in this report is taken directly from the national IPEDS database published by the U.S. Department of Education's National Center for Education Statistics.

Program Mapping Template (Program: ______ AA □ AS □ AA-T □ AS-T □ COA □ CC

This is an example course sequence. All plans can be modified to fit the needs of part-time students by adding more semesters. Students must meet with a counselor to complete an individualized educational plan.

SEMESTER 1 - FALL

Courses	Units	Semesters Offered	Prereq?	Advisory Notes
SEMESTER TOTAL				

SEMESTER 2 - SPRING

Courses	Units	Semesters Offered	Prereq?	Advisory Notes
SEMESTER TOTAL				

SEMESTER 3 - SUMMER

Courses	Units	Semesters Offered	Prereq?	Advisory Notes
SEMESTER TOTAL				

SEMESTER 4 - FALL

Courses	Units	Semesters Offered	Prereq?	Advisory Notes
SEMESTER TOTAL			1	

SEMESTER 5 - SPRING

Courses	Units	Semesters Offered	Prereq?	Advisory Notes
SEMESTER TOTAL				
Total Major Coursework		1		
Total Units Required]		